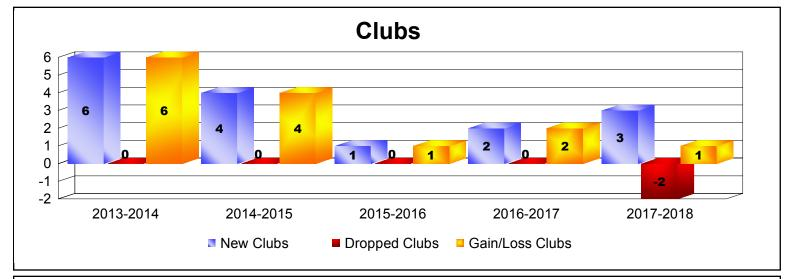
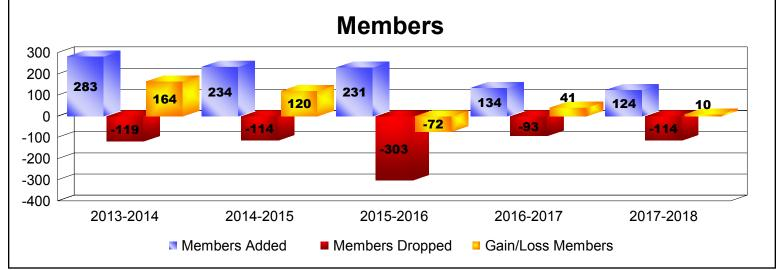
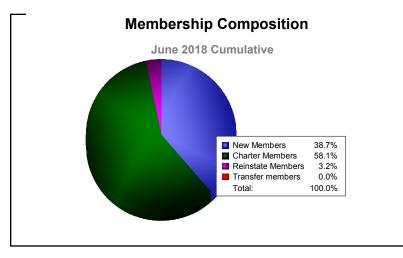
District 403 A3

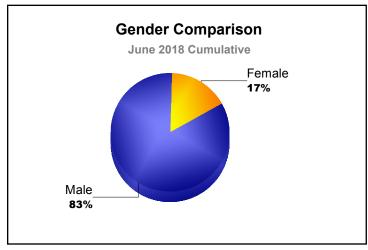
As of June 2018 Cumulative

Year	New Clubs	Dropped Clubs	Gain/ Loss Clubs	New Members	Charter Members	Reinstate Members	Transfer Members	Total Member Added	Total Members Dropped	Gain/ Loss Members
2013-2014	6	0	6	114	161	8	0	283	-119	164
2014-2015	4	0	4	100	132	1	1	234	-114	120
2015-2016	1	0	1	125	59	47	0	231	-303	-72
2016-2017	2	0	2	84	46	3	1	134	-93	41
2017-2018	3	-2	1	48	72	4	0	124	-114	10
Average	3	0	3	94	94	13	0	201	-149	53









MBR0065 Page 1 of 1 8/27/2018 9:26:14AM